

THE GOLD STAR **MEMORIAL HIGHWAY**

MAINE TURNPIKE AUTHORITY

DANIEL E. WATHEN, CHAIR ROBERT D. STONE, VICE CHAIR MICHAEL J. CIANCHETTE, MEMBER JOHN E. DORITY, MEMBER ANN R. ROBINSON, MEMBER THOMAS J. ZUKE, MEMBER KAREN S. DOYLE, MEMBER EX-OFFICIO

S. PETER MILLS, EXECUTIVE DIRECTOR

CONTRACT 2018.07 ANDROSCOGGIN RIVER BRIDGES SUBSTRUCTURE REPAIRS **MILE 78.9**



CONTRACT 2018.07 ANDROSCOGGIN RIVER BRIDGES SUBSTRUCTURE REPAIRS

LOCATION MAP

INT 86

FALMOUTH

PORTLAND

BIDDEFORD

KENNEBUNK

95 OGUNQUIT

BERWICK YORK MAINLINE PLAZA SOUTH ATLANTIC OCEAN

PORTSMOUTH



INDEX OF SHEETS

MAINTENANCE OF TRAFFIC SIGN SUMMARY

MISCELLANEOUS DETAILS

SUBSTRUCTURE REPAIR DETAILS

GENERAL NOTES AND ESTIMATED QUANTITIES

DESCRIPTION TITLE SHEET

FRAMING PLAN BEARING REPAIR DETAILS
JOINT REPAIR DETAILS

SHEET NO.

14-21 22 23



- 2. ALL TEMPORARY AND PERMANENT EROSION CONTROL DEVICES SHALL BE INSTALLED IN ACCORDANCE WITH THE MAINE DEPARTMENT OF TRANSPORTAION BEST MANAGEMENT PRACTICES.
- 3. THERE ARE NO PERMANENT OR TEMPORARY EASEMENTS ASSOCIATED WITH THIS PROJECT. ALL WORK SHALL BE COMPLETED WITHIN THE EXISTING RIGHT OF WAY.
- 4. THE CONTRACTOR SHALL SUBMIT THE PROPOSED STAGING AREA(S) TO THE RESIDENT PRIOR TO
- 5. COPIES OF AS-BUILT PLANS ARE POSTED ON THE MAINE TURNPIKE AUTHORITY WEBSITE AT WWW.MAINETURNPIKE.COM/PROJECT-AND-PLANNING/CONSTRUCTION-CONTRACTS.ASPX.THE COMPLETENESS AND ACCURACY OF THESE PLANS IS NOT GUARANTEED.
- 6. THE CONTRACTOR SHALL TAKE ALL NECESSARY PRECAUTIONS TO PREVENT TOOLS, VEHICLES, EQUIPMENT, MATERIALS AND PERSONNEL FROM MARRING THE PAVEMENT SURFACE ON THE BRIDGE DECK AND APPROACHES WHILE THE WORK IS BEING COMPLETED.
- 7. THE CONTRACTOR SHALL SET, MAINTAIN AND REMOVE NAVIGATIONAL AIDS IN THE RIVER, AS REQUESTED BY THE RESIDENT. THE NAVIGATIONAL AIDS, FURNISHED BY THE STATE OF MAINE TO THE AUTHORITY, SHALL BE POSITIONED TO ADVISE BOATERS OF THE CONSTRUCTION HAZARDS AHEAD. ADDITIONAL NAVIGATIONAL AIDS MAY BE NEEDED DEPENDING ON CONTRACTOR ACTIVITIES. PAYMENT FOR OBTAINING, SETTING, MAINTAINING AND REMOVING THE NAVIGATIONAL AIDS SHALL BE INCIDENTAL TO THE CONTRACT.
- 8. BOOM SUPPORTED FLOATING SILT FENCE SHALL ONLY BE USED BETWEEN NO MORE THAN TWO PIERS AT ONE TIME ON THE ANDROSCOGGIN RIVER.
- 9. CONTRACTOR SHALL PROVIDE RESIDENT ACCESS TO ALL AREAS UNDER CONSTRUCTION FOR INSPECTION PURPOSES. THIS SHALL BE INCIDENTAL TO PAY ITEM 524, TEMPORARY ACCESS PLATFORMS FOR PIER INSPECTION AND REPAIR.

<u>MATERIALS</u>

CONCRETE

SUBSTRUCTURE CONCRETE REPAIRS SHALL BE PER SPECIAL PROVISION 518.

REINFORCING STEEL

AASHTO M31, GRADE 60. ALL REINFORCING SHALL BE EPOXY-COATED.

STRUCTURAL STEEL

PLATES AND BARS SHALL CONFORM TO ASTM A36

HIGH STRENGTH BOLTS SHALL BE AASHTO MI64 (ASTM A325) HOT DIP GALVANIZED IN STANDARD HOLES.

LIST OF ABBREVIATIONS

ABUT. - ABUTMENT ADDL. - ADDITIONAL ALT. - ALTERNATE

APPROX. - APPROXIMATELY BOT. - BOTTOM

BRG. - BEARING CL. - CLEAR

Q - CENTERLINE CONC. - CONCRETE CONSTR. - CONSTRUCTION

DEMO, - DEMOLITION DIA. - DIAMETER

EA. - EACH

EB - EASTBOUND E.F. - EACH FACE

EL. - ELEVATION

EQ. - EQUAL

EXIST. - EXISTING EXP. - EXPANSION

F.F. - FAR FACE JT. - JOINT

MAX. - MAXIMUM

MAINEDOT - MAINE DEPARTMENT OF TRANSPORTATION

MTA - MAINE TURNPIKE AUTHORITY

NB - NORTHBOUND N.F. - NEAR FACE N.T.S. - NOT TO SCALE

PED. - PEDESTAL PGL - PROFILE GRADE LINE

P - PLATE

PROP. - PROPOSED

P.S.I. - POUNDS per SQUARE INCH

RDWY. - ROADWAY SHLDR. - SHOULDER SB - SOUTHBOUND

SP. - SPACES STA. - STATION

T.&B. - TOP & BOTTOM

TPKE. - TURNPIKE TYP. - TYPICAL

U.O.N. - UNLESS OTHERWISE NOTED

VERT. - VERTICAL WB - WESTBOUND W.P. - WORKING POINT

ITEM NO.	ITEM DESCRIPTION	UNIT	QUANTITY
201.31	REMOVAL OF DEBRIS	LS	/
504.885	POST-TENSIONING SLEEVE REPAIR	EΑ	/3
5/4,06	CURING BOX FOR CONCRETE CYLINDERS	EΑ	/
5/5,202	CLEAR PROTECTIVE COATING FOR CONCRETE SURFACES	SY	3250
5/5.23	ANTI-GRAFFITI COATING	SY	900
5/8.40	EPOXY INJECTION CRACK REPAIR	LF	310
518.401	EPOXY INJECTION CRACK REPAIR - BELOW WATERLINE	LF	470
5/8.5/	REPAIR OF UPWARD FACING SURFACES - BELOW REINFORCING STEEL < 8 INCHES	SF	43
5/8.60	REPAIR OF VERTICAL SURFACES < 8 INCHES	SF	2950
5/8.60/	REPAIR OF VERTICAL SURFACES < 8 INCHES - BELOW WATERLINE	SF	18
518.70	REPAIR OF OVERHEAD SURFACES < 8 INCHES	SF	9/
520.224	JOINT ARMOR REPAIR	LS	/
523.56	CLEANING AND PAINTING BEARING	EΑ	42
523.561	REPAIR BEARING	EΑ	1
523.562	REPAIR BEARING KEEPER STRAP	EΑ	10
524.30/	TEMPORARY STRUCTURAL SUPPORT	LS	1
524.60	TEMPORARY ACCESS PLATFORMS FOR PIER INSPECTION AND REPAIR	LS	/
526.306	TEMPORARY CONCRETE BARRIER, TYPE I - SUPPLIED BY AUTHORITY	LS	/
527.341	WORK ZONE CRASH CUSHION - TL-3	UN	/
627.712	WHITE OR YELLOW PAVEMENT MARKING LINE	LF	4300
627.73	TEMPORARY 6 INCH PAVEMENT MARKING TAPE	LF	6300
627.731	TEMPORARY 6 INCH BLACK PAVEMENT MARKING TAPE	LF	1500
627.77	REMOVING EXISTING PAVEMENT MARKING	SF	2100
629.05	HAND LABOR, STRAIGHT TIME	HR	20
631.10	AIR COMPRESSOR (INCLUDING OPERATOR)	HR	10
631.11	AIR TOOL (INCLUDING OPERATOR)	HR	10
631.172	TRUCK - LARGE (INCLUDING OPERATOR)	HR	20
631.36	FOREMAN	HR	10
652.30	FLASHING ARROW	EΑ	/
652.33	DRUM	EΑ	50
652.34	CONE	EA	50
652.35	CONSTRUCTION SIGNS	SF	420
652.361	MAINTENANCE OF TRAFFIC CONTROL DEVICES	LS	/
652.41	PORTABLE-CHANGEABLE MESSAGE SIGN	EA	/
<i>652.45</i>	TRUCK MOUNTED ATTENUATOR	CD	20
652.452	AUTOMATED TRAILER MOUNTED SPEED LIMIT SIGN	EΑ	1
652.46	TEMPORARY PORTABLE RUMBLE STRIP	UN	20
656.64	BOOM SUPPORTED FLOATING SILT FENCE	LF	302
659.10	MOBILIZATION	LS	1

SCOPE OF WORK

THE PROPOSED REPAIR PROJECT INCLUDES BUT IS NOT LIMITED TO THE FOLLOWING WORK:

CONTRACT:2018.07

- I. SUBSTRUCTURE REPAIRS
- 2. BEARING REPAIRS
- 3. JOINT REPAIR
- 4. POST-TENSIONING SLEEVE REPAIRS
- 5. ASSOCIATED MOT ACTIVITIES TO COMPLETE WORK

Scale: Designed by: No. Revision By Date CONSULTANT PROJECT MANAGER: Craig Morin, P.E Designed PEB 2\18 In Charge of RAL

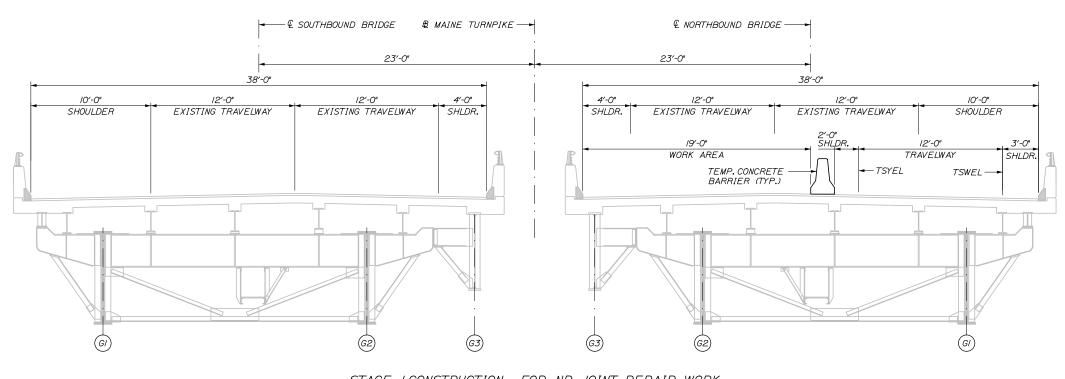
HNTB CORPORATION 340 County Road, Suite 6-C Westbrook, ME 04092 TEL (207) 774-5155 FAX (207) 228-0909



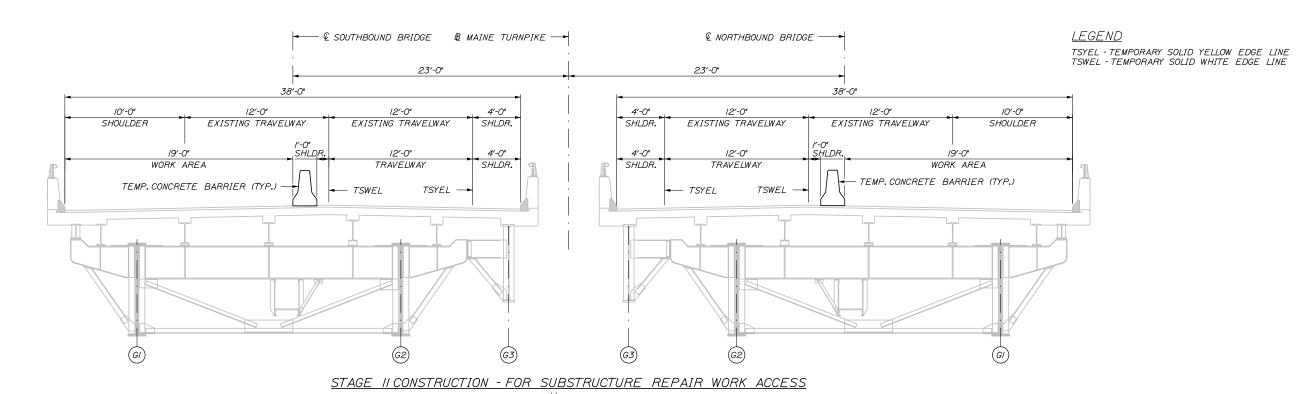
THE GOLD STAR **MEMORIAL HIGHWAY** ANDROSCOGGIN RIVER BRIDGES SUBSTRUCTURE REPAIRS

GENERAL NOTES AND ESTIMATED QUANTITIES

SHEET NUMBER: GN-01



STAGE | CONSTRUCTION - FOR NB JOINT REPAIR WORK 1/4" = 1'-0"



I. MAINTENANCE OF TRAFFIC CONFIGURATIONS ARE SHOWN FOR BOTH BRIDGES BUT SHALL OCCUR AT SEPARATE TIMES AS DESCRIBED IN SPECIAL PROVISION 107.4.6, PROSECUTION OF WORK.

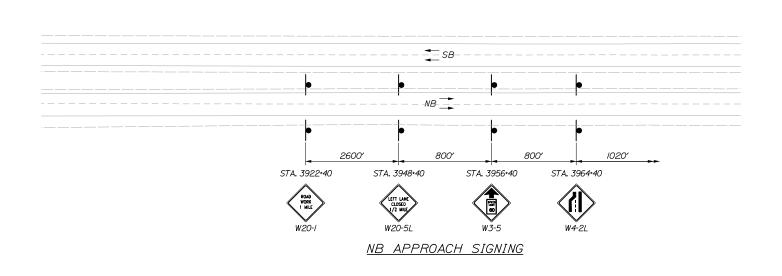
_	Scal	e:			Designed by	:					
T 1.dgn								ITB			
3_MO	No.	Revision	Ву	Date							
: 00					CONSULTANT	PROJEC	T MANAGER:	Craig Morin, P.E			
me						Ву	Date		Ву	Date	
ilenam					Designed	NMW	2\18	Checked	LZD	2\18	
Ě					Drawn	SLS	2\18	In Charge of	RAL	2\18	
File					·	-			-		

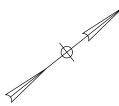
HNTB CORPORATION 340 County Road, Suite 6-C Westbrook, ME 04092 TEL (207) 774-5155 FAX (207) 228-0909



THE GOLD STAR **MEMORIAL HIGHWAY** ANDROSCOGGIN RIVER BRIDGES SUBSTRUCTURE REPAIRS MAINTENANCE OF TRAFFIC STAGE CONSTRUCTION

SHEET NUMBER: MOT-01 CONTRACT:2018.07





3962+00 3963+00 **→** SB 3964+00 3965+00 3966+00 3967+00 3968+00 3969+00 3970+00 3971+00 3972+00 3973+00 3974+00 3975+00 3976+00 3977+00 <u></u> NB -FLASHING ARROW BOARD -TSYEL SHOULDER CLOSURE NORTHBOUND

APPROACH SIGNING 840' LANE DROP

<u>LEGEND</u>

TSWEL - TEMPORARY SOLID WHITE EDGE LINE TSYEL - TEMPORARY SOLID YELLOW EDGE LINE

NOTE:

ALL PAVEMENT MARKINGS AND PAVEMENT MARKING REMOVAL ON THE SOUTHBOUND ROADWAY AND THE NORTHBOUND AND SOUTHBOUND BRIDGES SHALL BE COMPLETED WITH TAPE, PAVEMENT MARKINGS ON THE NORTHBOUND ROADWAY SHALL BE PAINTED.

Scale:	Scale of Feet	100		Designed by		HN	ITB		
No.	Revision	Ву	Date						
				CONSULTANT	PROJEC	T MANAGER:	Craig Morin, P.	Ε.	
					Ву	Date		Ву	Date
				Designed	LZD	2\18	Checked	RWH	2\1
				Drawn	SLS	2\18	In Charge of	RAL	2\1

HNTB CORPORATION 340 County Road, Suite 6-C Westbrook, ME 04092 TEL (207) 774-5155 FAX (207) 228-0909

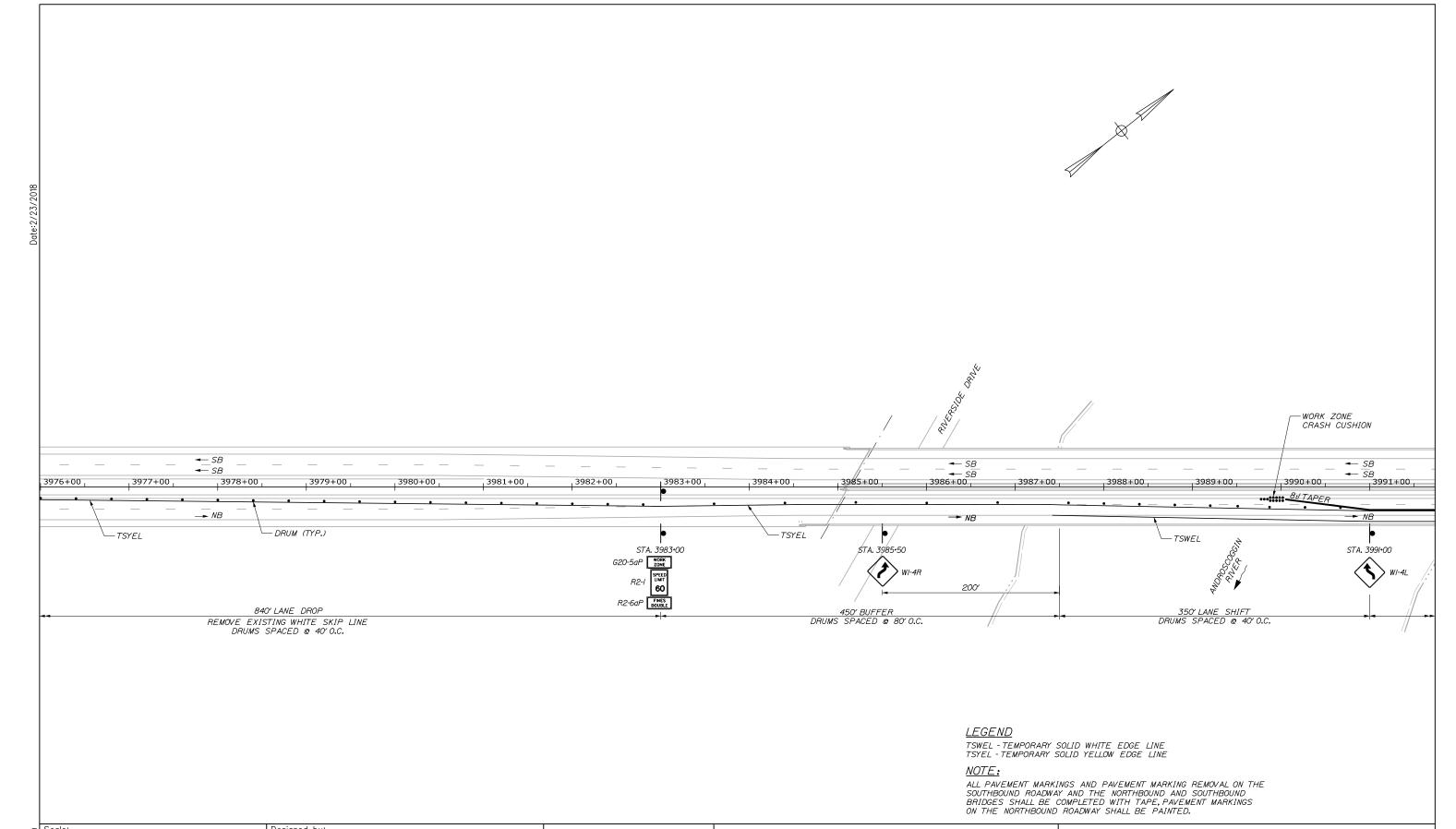


THE GOLD STAR MEMORIAL HIGHWAY

ANDROSCOGGIN RIVER BRIDGES SUBSTRUCTURE REPAIRS MAINTENANCE OF TRAFFIC

STAGE I(1 OF 4)

SHEET NUMBER: MOT-02
CONTRACT:2018.07 4 OF 25



Designed by: By Date Revision CONSULTANT PROJECT MANAGER: Craig Morin, P.E Checked RWH
In Charge of RAL Designed 2\18

HNTB CORPORATION 340 County Road, Suite 6-C Westbrook, ME 04092 TEL (207) 774-5155 FAX (207) 228-0909

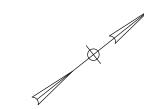


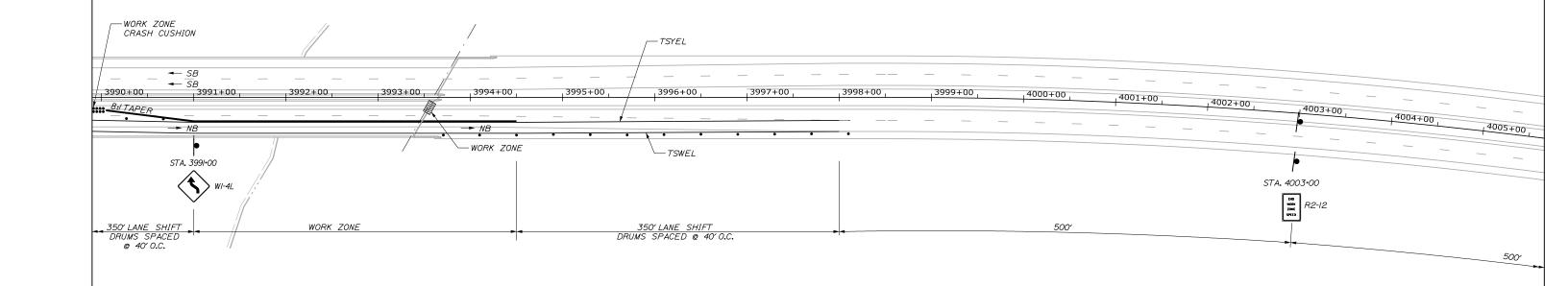
THE GOLD STAR **MEMORIAL HIGHWAY**

ANDROSCOGGIN RIVER BRIDGES SUBSTRUCTURE REPAIRS MAINTENANCE OF TRAFFIC

STAGE I(2 OF 4)

SHEET NUMBER: MOT-03 CONTRACT:2018.07





<u>LEGEND</u>

TSWEL - TEMPORARY SOLID WHITE EDGE LINE TSYEL - TEMPORARY SOLID YELLOW EDGE LINE

NOTE:

ALL PAVEMENT MARKINGS AND PAVEMENT MARKING REMOVAL ON THE SOUTHBOUND ROADWAY AND THE NORTHBOUND AND SOUTHBOUND BRIDGES SHALL BE COMPLETED WITH TAPE, PAVEMENT MARKINGS ON THE NORTHBOUND ROADWAY SHALL BE PAINTED.

Scale	50 0	50	100		Designed by	•				
	Scale of	f Feet					HN	ITB		
No.	Revision	ı	Ву	Date]					
					CONSULTANT	PROJEC	I MANAGER:	Craig Morin, P.	Ł.	
						By	Date		Ву	Date
					Designed	LZD	2\18	Checked	RWH	2\1
					Drawn	SLS	2\18	In Charge of	RAL	2\1

HNTB CORPORATION 340 County Road, Suite 6-C Westbrook, ME 04092 TEL (207) 774-5155 FAX (207) 228-0909

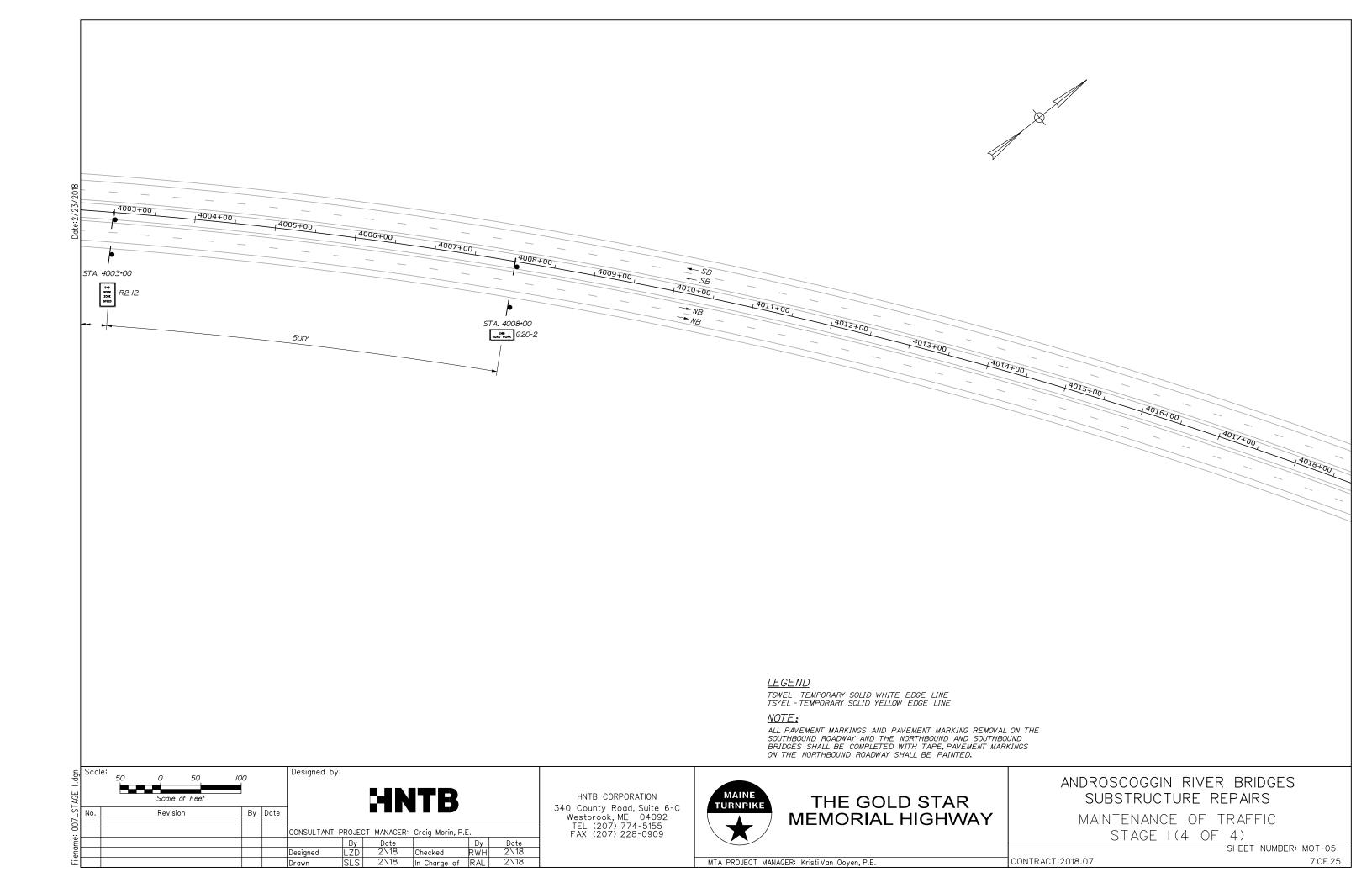


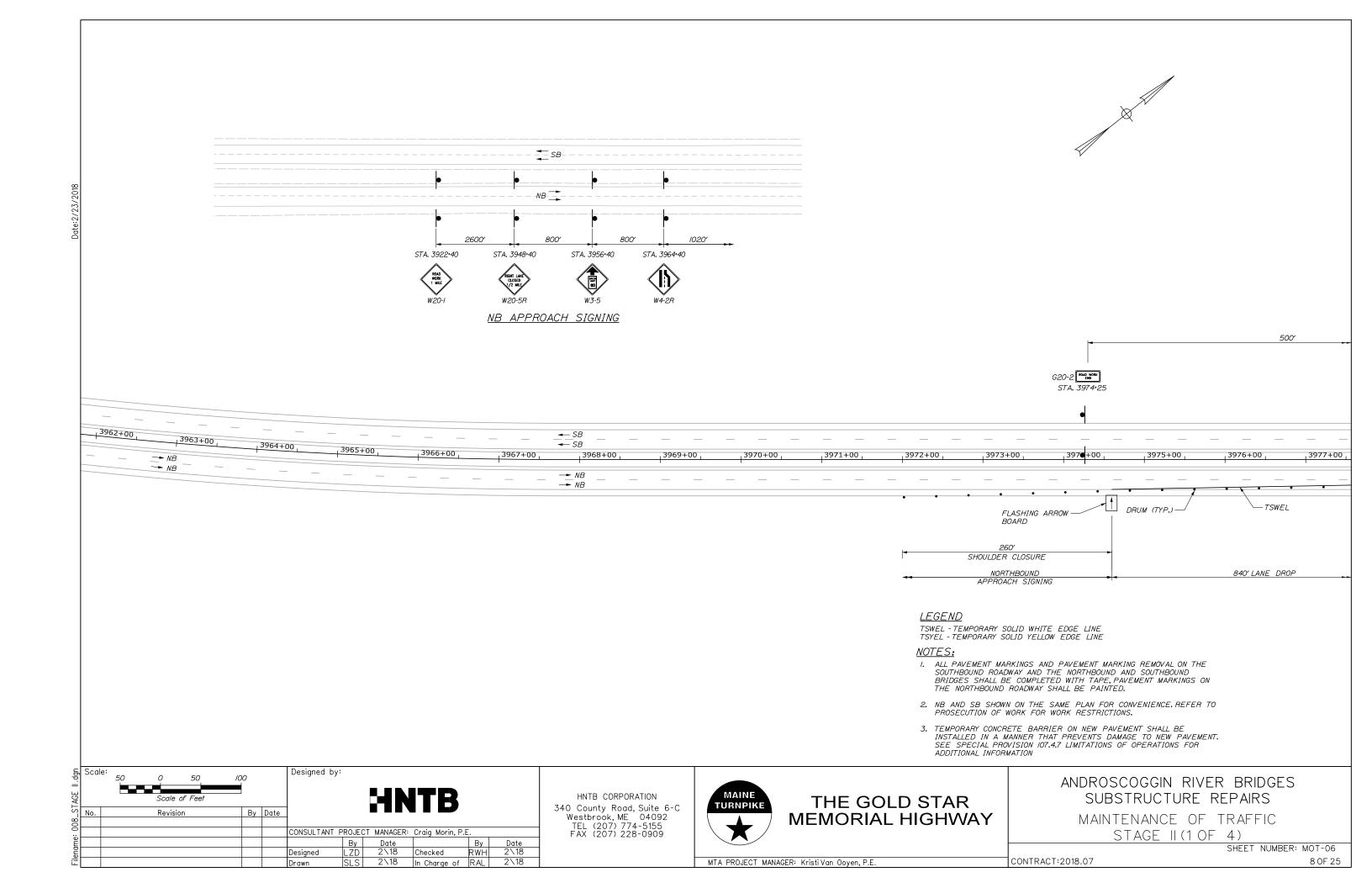
THE GOLD STAR **MEMORIAL HIGHWAY**

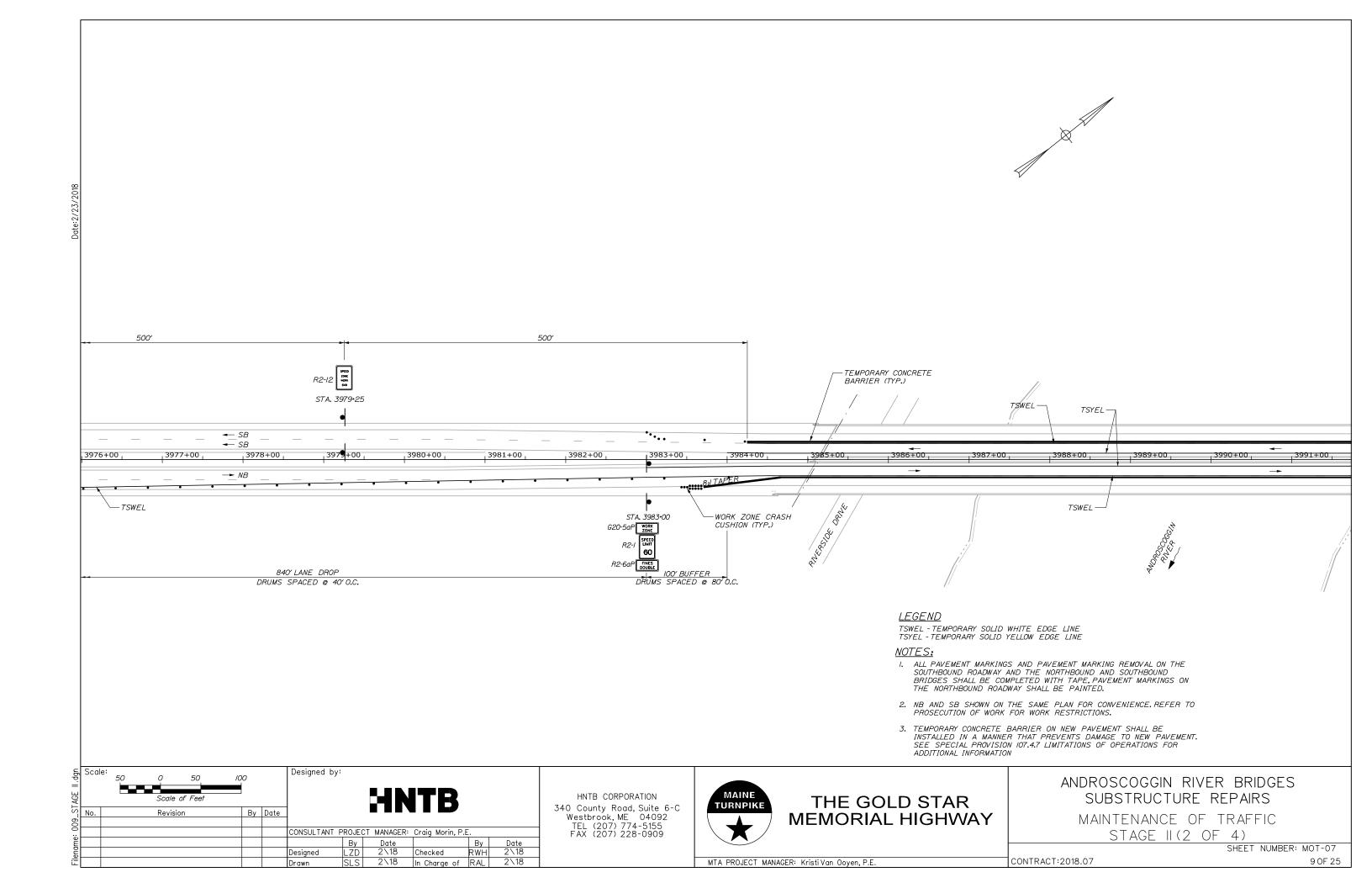
ANDROSCOGGIN RIVER BRIDGES SUBSTRUCTURE REPAIRS MAINTENANCE OF TRAFFIC

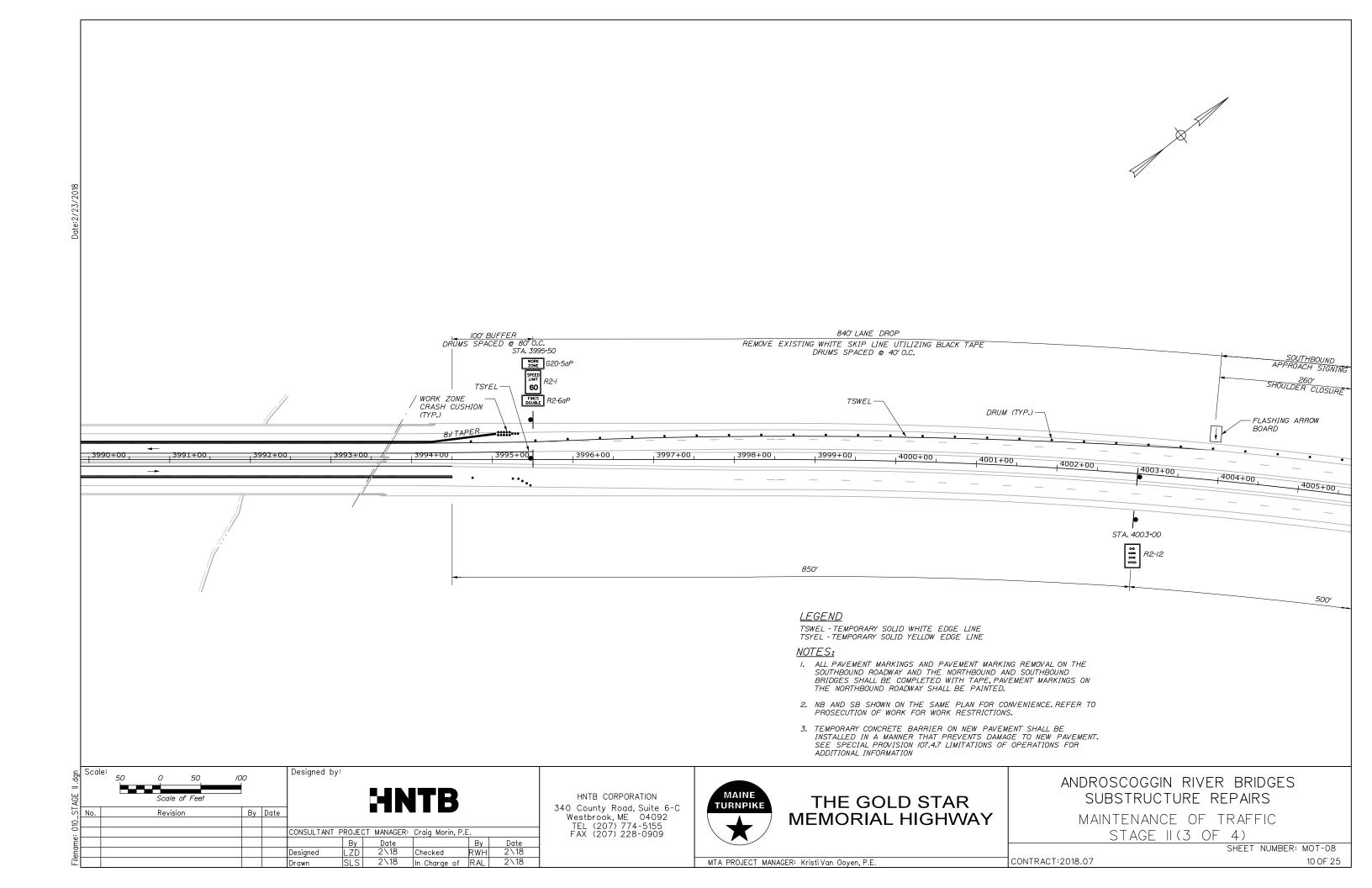
STAGE I(3 OF 4)

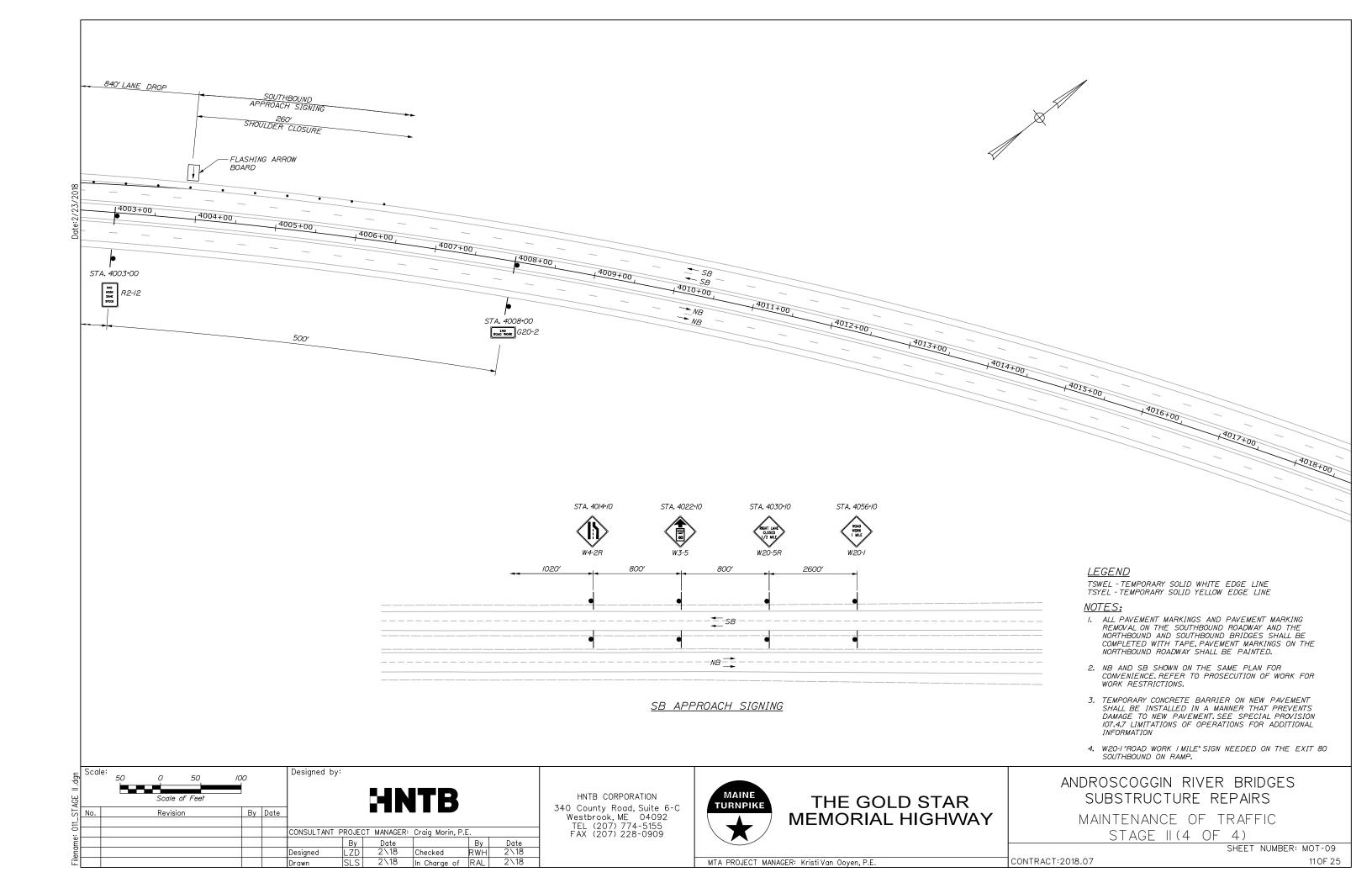
SHEET NUMBER: MOT-04 CONTRACT:2018.07

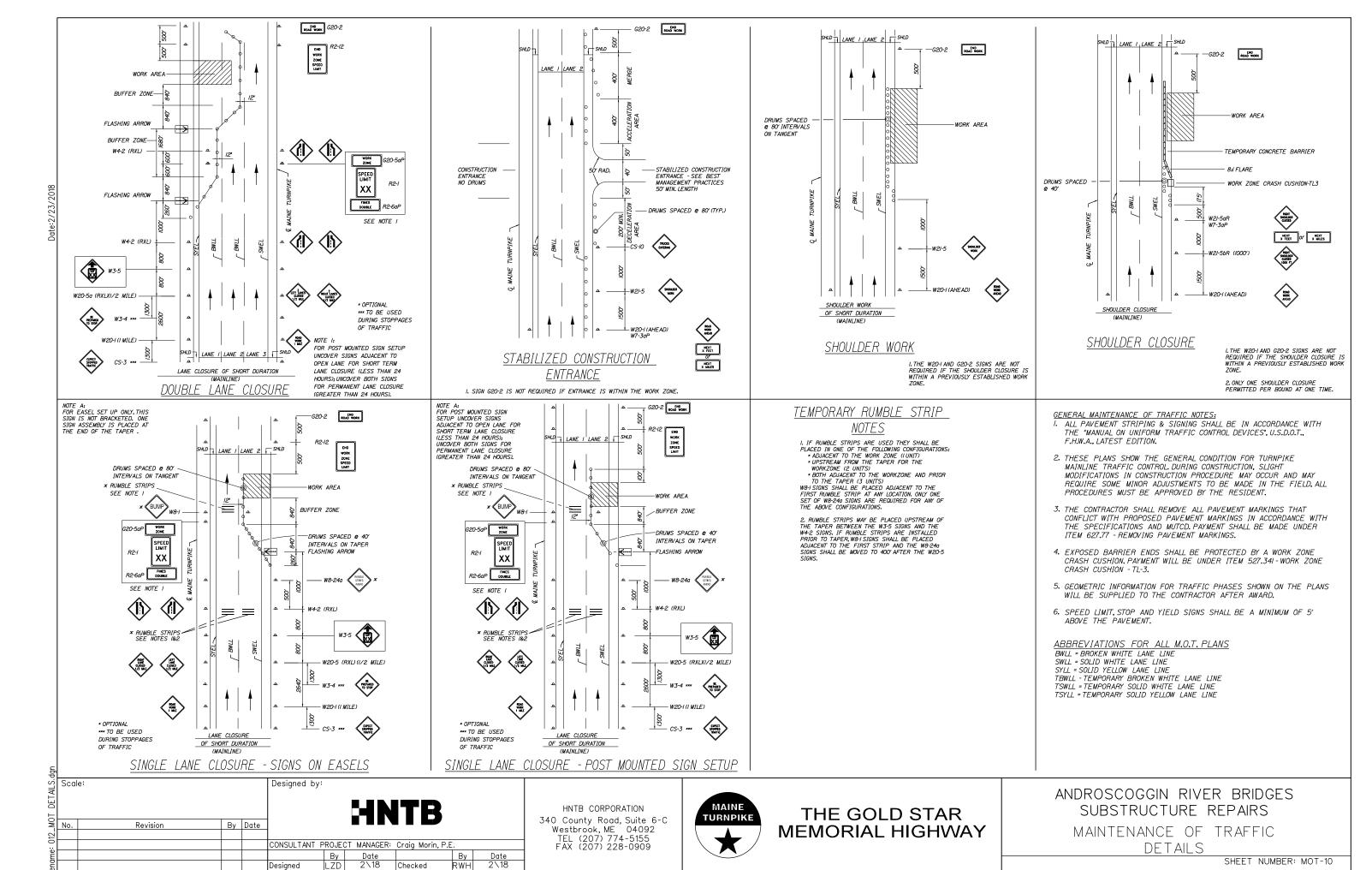












MTA PROJECT MANAGER: Kristi Van Ooven, P.E.

2\18

In Charge of RAL

12 OF 25

α)
~	
\subset	
2	Į
$\overline{}$	
~)
$^{\circ}$	J
$\overline{}$	
0	Į
٠.	
a)
+	J

IDENTIFI-	SIZE 0	F SIGN		TE.	XT DI	MENSI	ONS (INCHES	5)	NUMBER OF		COLO	DR		BORDER	AREA IN
CATION NUMBER	WIDTH	HEIGHT	TEXT	LETTI HEIO		VERT. SPAC	ICAL ING	ARRO RTE. M		SIGNS REQUIRED	BA GRO	CK- DUND	LEG BOR	END PDER	RADIUS	SQUARE FEET
G20-2	48"	24"	END ROAD WORK	TEXT DIMENSIONS SHALL CONFORM TO "2004 EDITION - STANDARD HIGHWAY SIGNS - 2012 SUPPLEMENT"						2	ORA	NGE	BLA	ACK		8.00 (16)
G20-5aP	48"	24"	WORK ZONE							2	,	7	ı	7		8,00 (16)
R2-I (60)	48**	60"	SPEED LIMIT XX							2	WH	ITE 	BLA	ACK I		20.00 (40)
R2-6aP	48"	24"	FINES DOUBLED							2						8.00 (16)
R2-I2	48"	60"	END WORK ZONE SPEED							2	,			7		20.00 (40)
WI-4L	48"	48"	(/	ORA	.NGE	BLA	ACK		16.00 (16)
WI-4R	48"	48"								/						16.00 (16)
W3-5 (60)	48"	48"	SPEED SPEED XXX							2						16.00 (32)
W4-2L	48*	48"								2						16.00 (32)
W4-2R	48"	48"			1					2	,	V	,			16.00 (32)

IDENTIFI-	SIZE 0	F SIGN		TE.	XT DI	MENS	ONS (INCHE	ES)	NUMBER OF		COLO	DR		BORDER	AREA IN
CATION NUMBER	WIDTH	HEIGHT	TEXT	LETTER HEIGHT		VERTICAL ARROW SPACING RTE.MKR.		SIGNS REQUIRED	BACK- GROUND		LEG. BOR		RADIUS	SQUARE FEET		
W8-/	<i>48</i> *	48"	BUMP	CON	FORM NDAR	TO "2 D HIC	SIONS 2004 E GHWAY PLEME	EDITIO SIGN	ON -	2	ORA	NGE	BLA	ACK		16.00 (32)
W8-24a	<i>48</i> *	48"	RUMBLE STRIPS AHEAD							2						16.00 (32)
W20-I (I MILE)	48*	<i>48</i> "	ROAD WORK XXX							2						16.00 (32)
W20-5L (I/2 MILE)	48*	48"	LEFT LANE CLOSED XXX							2						16.00 (32)
W20-5R (I/2 MILE)	48*	48 "	RIGHT LANE CLOSED XXX		1	,		,		2	,		,			16.00 (32)

Scale: Designed by: By Date Revision CONSULTANT PROJECT MANAGER: Craig Morin, P.E.
 Date
 By
 Date

 2\18
 Checked
 RWH
 2\18

 2\18
 In Charge of RAL
 2\18
 Designed Drawn

HNTB CORPORATION 340 County Road, Suite 6-C Westbrook, ME 04092 TEL (207) 774-5155 FAX (207) 228-0909



THE GOLD STAR MEMORIAL HIGHWAY

ANDROSCOGGIN RIVER BRIDGES SUBSTRUCTURE REPAIRS

SIGN SUMMARY

SHEET NUMBER: MOT-11

MTA PROJECT MANAGER: Kristi Van Ooyen, P.E.

CONTRACT:2018.07 13 OF 25

- 3. WHERE EPOXY INJECTION CRACK REPAIR IS SPECIFIED THE WORK SHALL INCLUDE PRESSURE INJECTION OF CRACKS 1/9" OR MORE IN WIDTH. WORK SHALL BE PAID UNDER PAY ITEM 518.40, "EPOXY INJECTION CRACK REPAIR".
- 4. EXISTING ABUTMENT CONSTRUCTION JOINTS SHALL BE CLEANED AND SEALED WITH BACKER ROD AND A HIGH-PERFORMANCE POLYURETHANE SEALANT FOLLOWING COMPLETION OF THE ABUTMENT REPAIRS. THIS WORK WILL NOT BE PAID FOR DIRECTLY BUT SHALL BE INCIDENTAL TO THE RELATED CONTRACT ITEMS.
- 5. FOR APPROXIMATE LOCATIONS OF ABUTMENT REPAIRS, SEE SHEETS S-02 TO S-03. ACTUAL REPAIR AREAS WILL BE DETERMINED BY THE RESIDENT DURING CONSTRUCTION.
- 6. ALL EXCAVATION REQUIRED TO COMPLETE THE ABUTMENT REPAIRS WILL NOT BE MEASURED FOR PAYMENT SEPARATELY, BUT SHALL BE INCIDENTAL TO PAY ITEM 518.60, "REPAIR OF VERTICAL SURFACES <8 INCHES".
- 7. THE ESTIMATED REPAIR QUANTITIES ARE BASED ON AN INSPECTION COMPLETED IN MAY 2016.

PIER NOTES:

- I. PIER REPAIR WORK SHALL INCLUDE: PROVIDING ACCESS FOR PIER INSPECTION, PIER SURFACE REPAIRS AND EPOXY INJECTION CRACK REPAIR.
- 2. WHERE PIER SURFACE REPAIRS ARE SPECIFIED THE WORK SHALL INCLUDE REMOVAL OF UNSOUND CONCRETE AND PLACEMENT AND CURING OF REPAIR MATERIALS. REPAIRS SHALL BE MEASURED FOR PAYMENT UNDER PAY ITEM 518.60, "REPAIR OF VERTICAL SURFACES < 8 INCHES", PAY ITEM 518.60, "REPAIR OF VERTICAL SURFACES < 8 INCHES", PAY ITEM 518.70, "REPAIR OF OVERHEAD SURFACES < 8 INCHES".
- 3. WHERE EPOXY INJECTION CRACK REPAIR IS SPECIFIED THE WORK SHALL INCLUDE PRESSURE INJECTION OF CRACKS 1/8" OR MORE IN WIDTH. WORK SHALL BE PAID UNDER PAY ITEM 518.40, "EPOXY INJECTION CRACK REPAIR" AND 518.401, "EPOXY INJECTION CRACK REPAIR" BELOW WATERLINE".
- 4. THE CONTRACTOR SHALL PROVIDE AN ACCEPTABLE MEANS OF ACCESS AT ALL PIER LOCATIONS THAT WILL ALLOW THE RESIDENT TO SAFELY PERFORM A DETAILED CONCRETE INSPECTION OF ALL PIER SURFACES LOCATED ABOVE THE WATERLINE. PROVIDING ACCESS AT PIER LOCATIONS SHALL BE COMPLETED IN ACCORDANCE WITH SPECIAL PROVISION 524, "TEMPORARY ACCESS PLATFORMS FOR PIER INSPECTION AND REPAIR".
- 5. THE QUANTITIES OF PIER REPAIR NOTED ON THESE DRAWINGS ARE BASED ON BOTH AN UNDERWATER INSPECTION AND A VISUAL INSPECTION. BELOW WATER REPAIRS ARE BASED ON THE ORDINARY WATER LEVEL AT THE TIME OF INSPECTION. IF DIFFERENCES ARE EXPERIENCED THE RESIDENT SHOULD BE NOTIFIED AND QUANTITIES CAN BE ADJUSTED ACCORDINGLY.
- 6. FOR APPROXIMATE LOCATIONS OF REPAIR SEE SHEETS S-04 TO S-08. ACTUAL REPAIR AREAS WILL BE DETERMINED BY THE RESIDENT DURING CONSTRUCTION.

ABUTMENT AND PIER CONCRETE REPAIR PROCEDURES

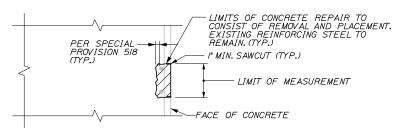
- I. PRIOR TO THE START OF CONCRETE REPAIRS THE RESIDENT AND THE CONTRACTOR SHALL SOUND ALL ABUTMENT AND PIER SURFACES AND AGREE ON THE REPAIR LIMITS.
- 2. PERFORM I" DEEP SAW CUTS ALONG LIMITS OF REMOVAL.
- 3. CHIP CONCRETE TO THE DEPTH SPECIFIED IN SPECIAL PROVISION 518. IF THE REMOVAL LIMITS CHANGE DURING THE DEMOLITION PROCESS THE CONTRACTOR SHALL NOTIFY THE RESIDENT. THE RESIDENT AND CONTRACTOR SHALL AGREE ON THE REVISED PAY LIMITS PRIOR TO THE CONTRACTOR CONTINUING THE REMOVALS.
- 4. PREPARE AND PATCH REPAIR AREAS. SEE SPECIFICATIONS FOR SURFACE PREPARATION, MATERIALS, PLACEMENT AND CURING REQUIREMENTS.
- 5. PERFORM GENERAL FINISHING.

EPOXY INJECTION CRACK REPAIR:

- I. ALL CRACK REPAIRS SHALL BE COMPLETED IN ACCORDANCE WITH SPECIAL PROVISION 5/8.
- 2. THE SELECTED REPAIR MATERIAL FOR UNDERWATER CRACK REPAIR SHALL BE APPROVED BY THE MANUFACTURER FOR PLACEMENT UNDERWATER.
- 3. PREPARE CONCRETE SURFACE AND CRACK AREA BY CLEANING SUBSTRATE WITH WIRE BRUSH TO REMOVE LAITANCE AND CONTAMINANTS. BLAST CLEAN THE CRACK AND CONCRETE SURFACE; DO NOT USE WATER
- 4. SET INJECTION PORTS ALONG THE LENGTH OF THE CRACK USING A HIGH-MODULUS, LOW VISCOSITY EPOXY SUCH AS SIKADUR 35, SIKADUR 55, OR APPROVED EQUAL, ONCE SET SEAL PORTS AND CRACK WITH THE SAME EPOXY ADHESIVE. EPOXY SEAL AROUND PORTS SHALL BE ALLOWED TO CURE PRIOR TO CRACK INJECTION.

GENERAL FINISHING:

- I. CONTRACTOR SHALL REMOVE TECTYL COATING AND GRAFFITI WHERE PRESENT PRIOR TO APPLYING PROTECTIVE CONCRETE COATING. WORK SHALL BE INCIDENTAL TO THE SPECIFIED ITEM IN SPECIFICATION 518
- 2. ALL EXPOSED SUBSTRUCTURE SURFACES SHALL BE COATED WITH A PROTECTIVE COATING SUITABLE FOR CONCRETE SURFACES AFTER PATCHING IS COMPLETE AND PATCH MATERIALS HAVE CURED IN ACCORDANCE WITH SPECIAL PROVISION 515. ALL EXPOSED SURFACES FACING ROADWAY ON ABUTHENT I AND PIER I SHALL BE COATED WITH A PIGMENTED ANTI-GRAFFITI COATING.



CONCRETE SURFACE REPAIR DETAIL

N.T.S.

Scale:

| Designed by: | | Designed by:

HNTB CORPORATION
340 County Road, Suite 6-C
Westbrook, ME 04092
TEL (207) 774-5155
FAX (207) 228-0909



THE GOLD STAR MEMORIAL HIGHWAY

ANDROSCOGGIN RIVER BRIDGES
SUBSTRUCTURE REPAIRS

SUBSTRUCTURE REPAIR DETAILS
CONCRETE REPAIR NOTES AND DETAILS

SHEET NUMBER: S-01

CONTRACT:2018.07

14 OF 2

REPAIR OF VERTICAL SURFACES < 8 INCHES

REPAIR OF UPWARD FACING SURFACES 5 S.F.* - BELOW REINFORCING STEEL < 8 INCHES

EPOXY INJECTION CRACK REPAIR

5 L.F.**

29 S.F.*

* INCLUDES 5 S.F. ADDITIONAL REPAIR QUANTITY AS A CONTINGENCY.

** ASSUMES 5 L.F. OF ADDITIONAL CRACK REPAIR QUANTITY AS A

<u>LEGEND</u>

LIMIT OF SURFACE PATCH REPAIR

SQUARE FOOT AREA OF REPAIR

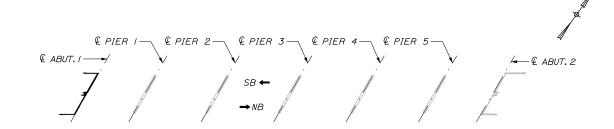
(#)

LINEAR FOOT LENGTH OF CRACK

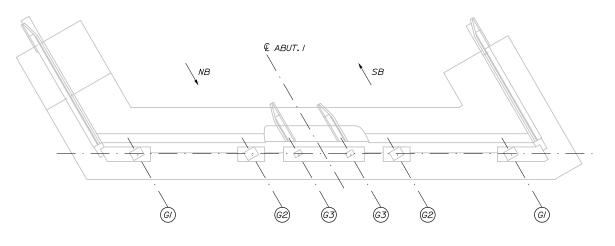
---- EPOXY INJECTION CRACK REPAIR

NOTES:

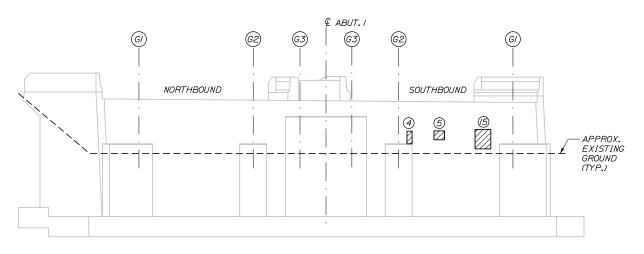
FOR CONCRETE REPAIR DETAIL AND PROCEDURAL NOTES SEE SHEET S-0I.



KEY PLAN



<u>PLAN</u>



ELEVATION <u>ABUTMENT I</u> $\frac{3}{32}'' = \frac{1}{-0}''$

NORTH WINGWALL

SOUTH WINGWALL

Scale: Designed by: By Date Revision CONSULTANT PROJ<u>ECT MANAGER: Craig Morin, P.E</u> Checked NMW
In Charge of RAL Designed 2\18

HNTB CORPORATION 340 County Road, Suite 6-C Westbrook, ME 04092 TEL (207) 774-5155 FAX (207) 228-0909



THE GOLD STAR **MEMORIAL HIGHWAY**

SUBSTRUCTURE REPAIRS SUBSTRUCTURE REPAIR DETAILS ABUTMENT 1 REPAIRS

ANDROSCOGGIN RIVER BRIDGES

SHEET NUMBER: S-02

MTA PROJECT MANAGER: Kristi Van Ooyen, P.E.

REPAIR OF VERTICAL SURFACES < 8 INCHES

30 S.F.*

REPAIR OF UPWARD FACING SURFACES - BELOW REINFORCING STEEL < 8 INCHES 5 S.F.*

EPOXY INJECTION CRACK REPAIR

27 L.F.**

* INCLUDES 5 S.F. ADDITIONAL REPAIR QUANTITY AS A CONTINGENCY.

** ASSUMES 5 L.F. OF ADDITIONAL CRACK REPAIR QUANTITY AS A CONTINGENCY.

<u>LEGEND</u>

LIMIT OF SURFACE PATCH REPAIR

SQUARE FOOT AREA OF REPAIR

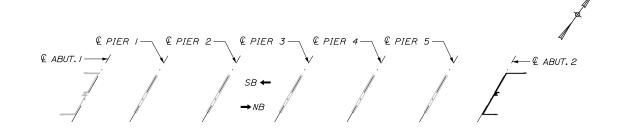
(#)

LINEAR FOOT LENGTH OF CRACK

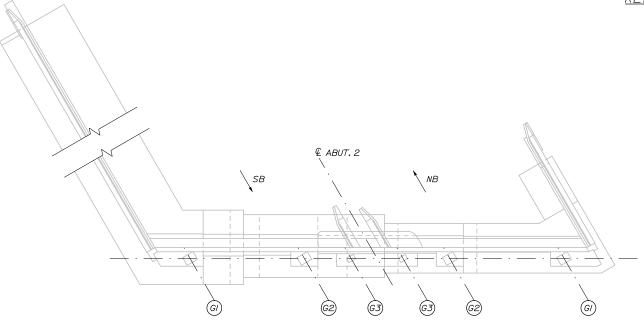
---- EPOXY INJECTION CRACK REPAIR

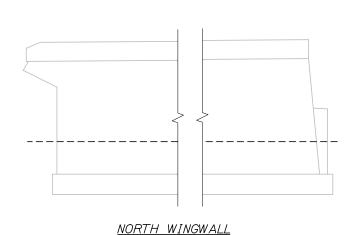
NOTES:

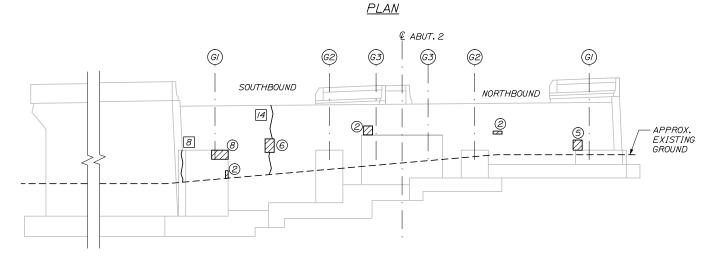
FOR CONCRETE REPAIR DETAIL AND PROCEDURAL NOTES SEE SHEET S-0I.

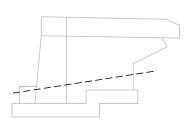


KEY PLAN









ELEVATION <u>ABUTMENT 2</u> 3/32" = /'-0"

SOUTH WINGWALL

Scale: Designed by: By Date Revision CONSULTANT PROJ<u>ECT MANAGER: Craig Morin, P.E</u> Checked NMW
In Charge of RAL Designed 2\18

HNTB CORPORATION 340 County Road, Suite 6-C Westbrook, ME 04092 TEL (207) 774-5155 FAX (207) 228-0909



THE GOLD STAR **MEMORIAL HIGHWAY**

SUBSTRUCTURE REPAIRS SUBSTRUCTURE REPAIR DETAILS ABUTMENT 2 REPAIRS

ANDROSCOGGIN RIVER BRIDGES

SHEET NUMBER: S-03 CONTRACT:2018.07

5 S.F.**

REPAIR OF OVERHEAD SURFACES < 8 INCHES 21 S.F.**

EPOXY INJECTION CRACK REPAIR

23 L.F.**

- * INCLUDES 50 S.F. ADDITIONAL REPAIR QUANTITY AS A CONTINGENCY.
- ** INCLUDES 5 S.F. ADDITIONAL REPAIR QUANTITY AS A CONTINGENCY.
- *** ASSUMES 5 L.F. OF ADDITIONAL CRACK REPAIR QUANTITY AS A CONTINGENCY.

<u>LEGEND</u>

LIMIT OF SURFACE PATCH REPAIR

(#)

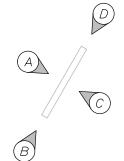
SQUARE FOOT AREA OF REPAIR

LINEAR FOOT LENGTH OF CRACK

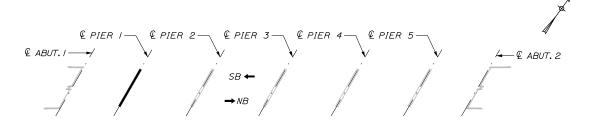
EPOXY INJECTION CRACK REPAIR

NOTES:

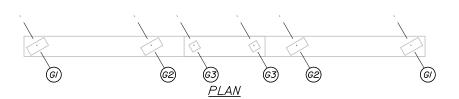
I. FOR CONCRETE REPAIR DETAIL AND PROCEDURAL NOTES SEE SHEET S-OI.

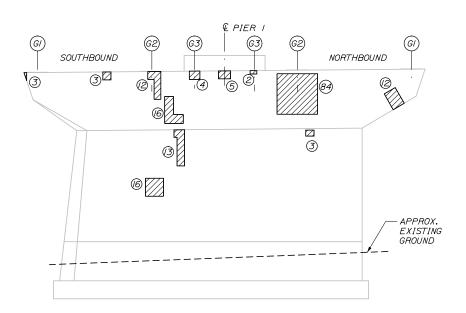


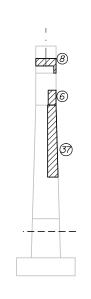
PIER ELEVATION KEY N.T.S.

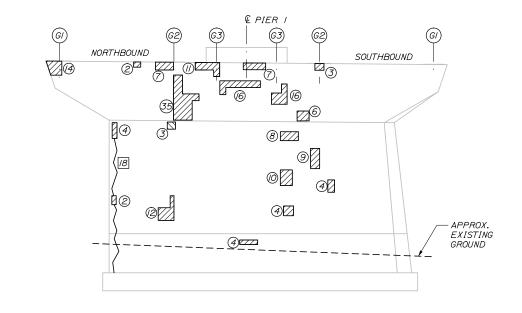


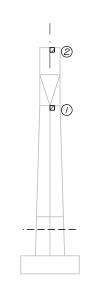
KEY PLAN











ELEVATION A

ELEVATION B

ELEVATION C

ELEVATION D

Scale: Designed by: By Date Revision CONSULTANT PROJ<u>ECT MANAGER: Craig Morin, P.</u>E Checked NMW
In Charge of RAL

Designed

2\18

HNTB CORPORATION 340 County Road, Suite 6-C Westbrook, ME 04092 TEL (207) 774-5155 FAX (207) 228-0909



PIER I 3/32" = /'-0"

> THE GOLD STAR **MEMORIAL HIGHWAY**

SUBSTRUCTURE REPAIRS SUBSTRUCTURE REPAIR DETAILS PIER 1 REPAIRS

ANDROSCOGGIN RIVER BRIDGES

SHEET NUMBER: S-04 CONTRACT:2018.07



- * INCLUDES 50 S.F. ADDITIONAL REPAIR QUANTITY AS A CONTINGENCY.
- ** INCLUDES 5 S.F. ADDITIONAL REPAIR QUANTITY AS A CONTINGENCY.
- *** ASSUMES 5 L.F. OF ADDITIONAL CRACK REPAIR QUANTITY AS A

<u>LEGEND</u>

LIMIT OF SURFACE PATCH REPAIR

(#)

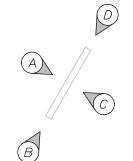
SQUARE FOOT AREA OF REPAIR

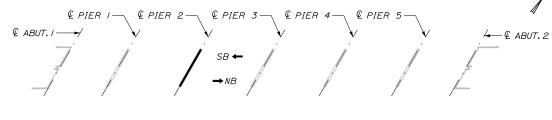
---- EPOXY INJECTION CRACK REPAIR

LINEAR FOOT LENGTH OF CRACK

NOTES:

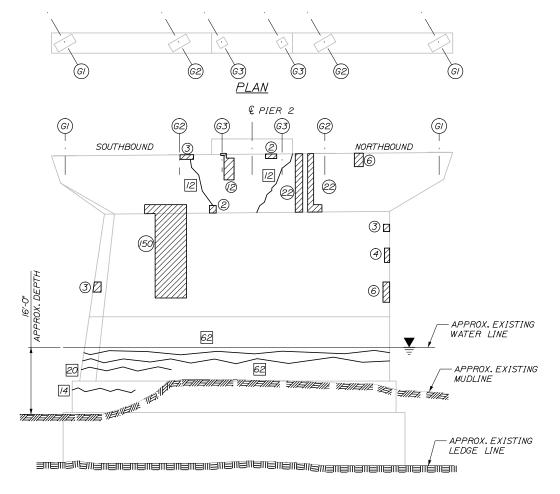
I. FOR CONCRETE REPAIR DETAIL AND PROCEDURAL NOTES SEE SHEET S-OI.

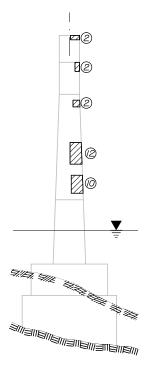


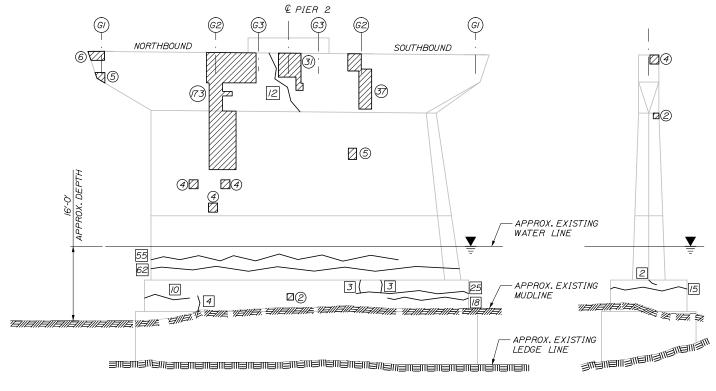


PIER ELEVATION KEY N.T.S.

KEY PLAN







ELEVATION A **ELEVATION B**

PIER 2 3/32" = /'-0"

ELEVATION D

ği	Scal	le:			Designed by	:				
Reg										
r 2								ITB		
Pier	No.	Revision	Ву	Date]					
018										
- 1					CONSULTANT	PROJEC.	T MANAGER:	Craig Morin, P.I	<u> </u>	
ᆲ						By	Date		Ву	Date
Filename					Designed	BRG	2\18	Checked	NMW	2\18
Ē[Drawn	PEB	2\18	In Charge of	RAL	2\18

HNTB CORPORATION 340 County Road, Suite 6-C Westbrook, ME 04092 TEL (207) 774-5155 FAX (207) 228-0909



THE GOLD STAR **MEMORIAL HIGHWAY**

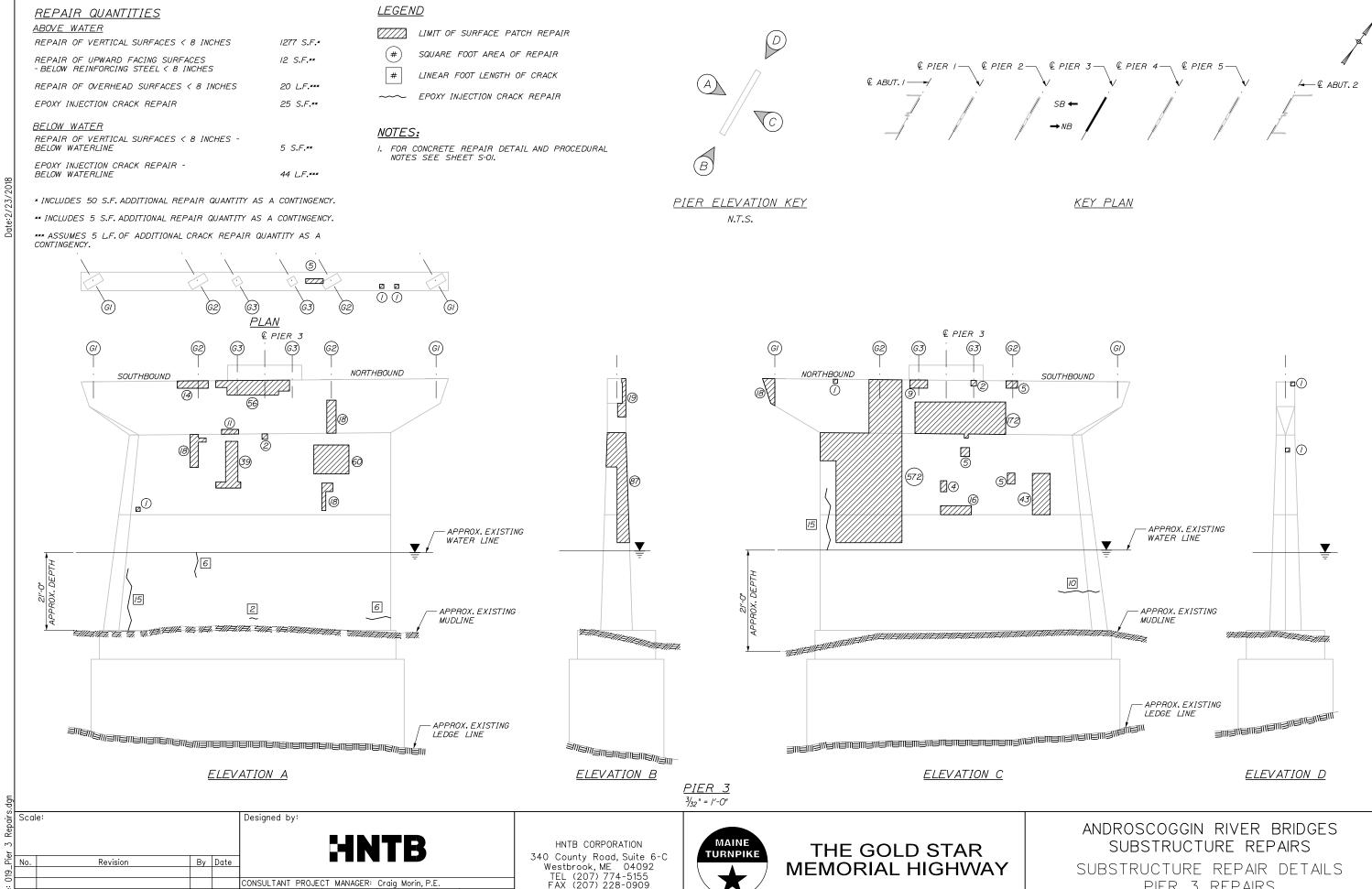
ELEVATION C

SUBSTRUCTURE REPAIRS SUBSTRUCTURE REPAIR DETAILS

ANDROSCOGGIN RIVER BRIDGES

PIER 2 REPAIRS

SHEET NUMBER: S-05 CONTRACT:2018.07



Designed

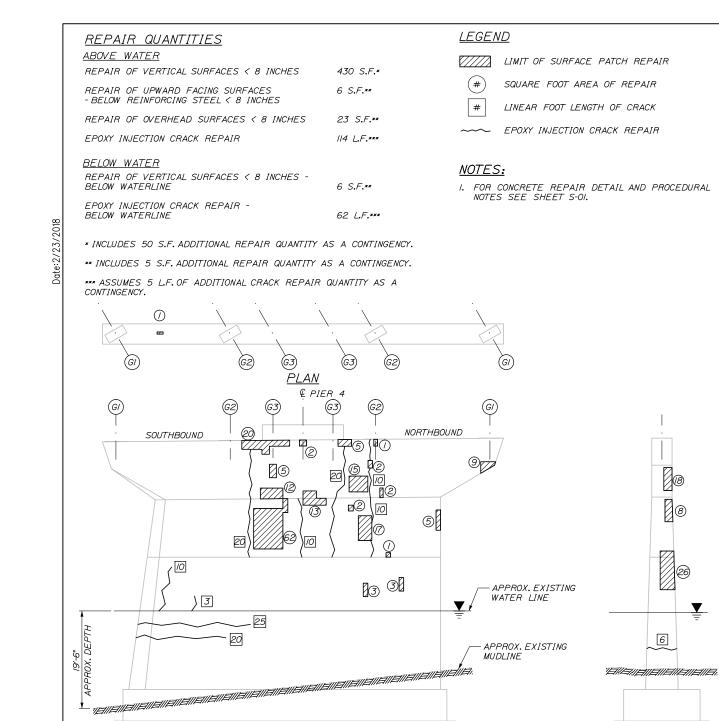
Westbrook, ME 04092 TEL (207) 774-5155 FAX (207) 228-0909

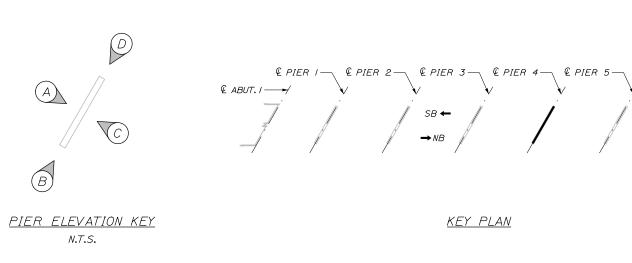
NMW

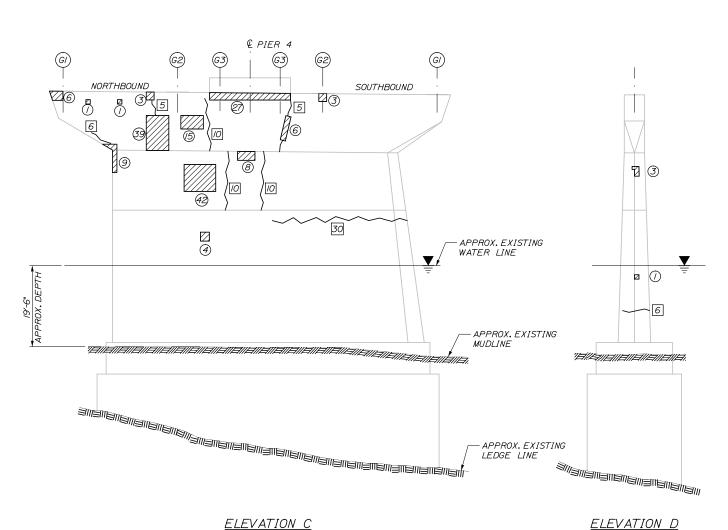
In Charge of RAL

PIER 3 REPAIRS

SHEET NUMBER: S-06 CONTRACT:2018.07









PIER 4

ANDROSCOGGIN RIVER BRIDGES SUBSTRUCTURE REPAIRS

SUBSTRUCTURE REPAIR DETAILS PIER 4 REPAIRS

SHEET NUMBER: S-07

4— € ABUT. 2

Scale: Designed by: By Date Revision CONSULTANT PROJECT MANAGER: Craig Morin, P.E NMW Designed 2\18 In Charge of RAL

ELEVATION A

HNTB CORPORATION 340 County Road, Suite 6-C Westbrook, ME 04092 TEL (207) 774-5155 FAX (207) 228-0909

ELEVATION B

APPROX. EXISTING LEDGE LINE

> MAINE **TURNPIKE**

THE GOLD STAR **MEMORIAL HIGHWAY**

MTA PROJECT MANAGER: Kristi Van Ooyen, P.E.

REPAIR OF UPWARD FACING SURFACES 5 S.F.** - BELOW REINFORCING STEEL < 8 INCHES

REPAIR OF OVERHEAD SURFACES < 8" 14 S.F.** EPOXY INJECTION CRACK REPAIR 69 L.F.**

* INCLUDES 15 S.F. ADDITIONAL REPAIR QUANTITY AS A CONTINGENCY.

** INCLUDES 5 S.F. ADDITIONAL REPAIR QUANTITY AS A CONTINGENCY.

*** ASSUMES 5 L.F. OF ADDITIONAL CRACK REPAIR QUANTITY AS A CONTINGENCY.

<u>LEGEND</u>

LIMIT OF SURFACE PATCH REPAIR

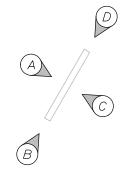
(#) SQUARE FOOT AREA OF REPAIR

LINEAR FOOT LENGTH OF CRACK

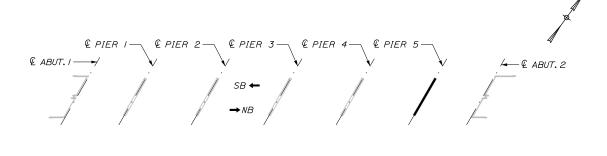
EPOXY INJECTION CRACK REPAIR

NOTES:

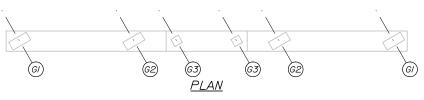
I. FOR CONCRETE REPAIR DETAIL AND PROCEDURAL NOTES SEE SHEET S-OI.

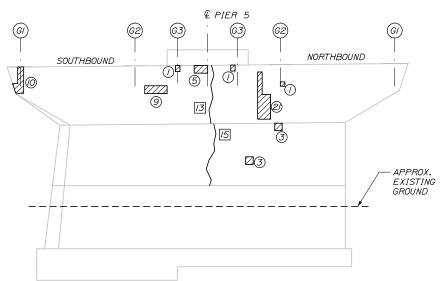


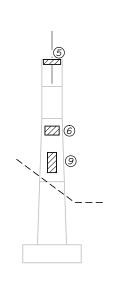


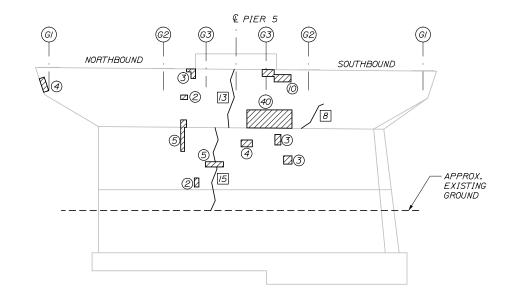


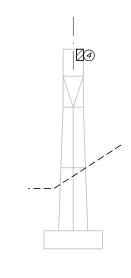
KEY PLAN











ELEVATION A

ELEVATION B

ELEVATION C

ELEVATION D

PIER 5 3/32" = /'-0"

Scale: Designed by: By Date Revision CONSULTANT PROJ<u>ECT MANAGER: Craig Morin, P.</u>E Checked NMW
In Charge of RAL Designed 2\18

HNTB CORPORATION 340 County Road, Suite 6-C Westbrook, ME 04092 TEL (207) 774-5155 FAX (207) 228-0909

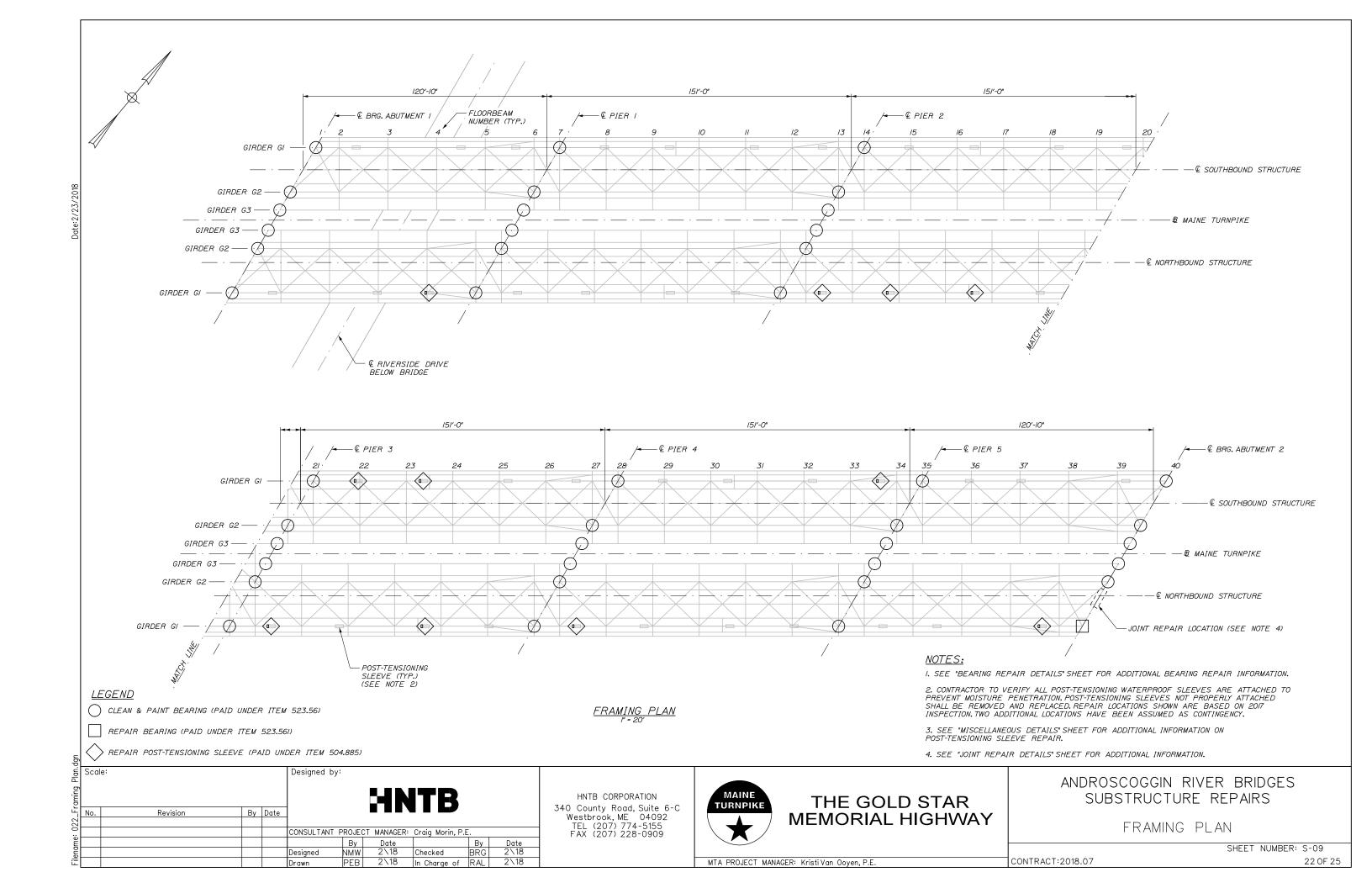


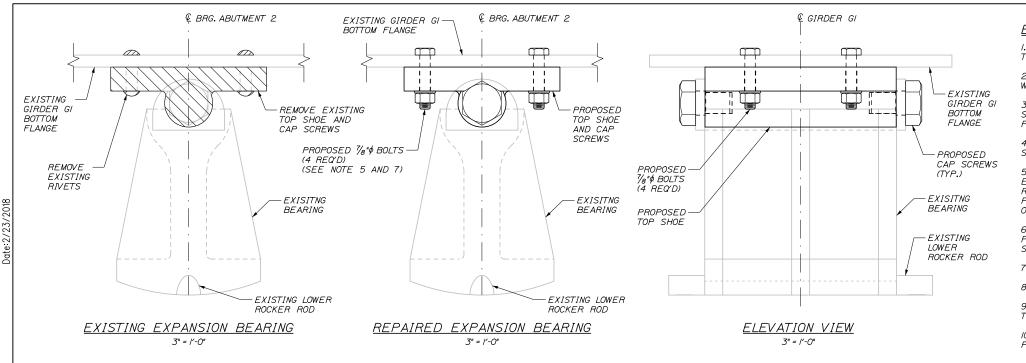
THE GOLD STAR **MEMORIAL HIGHWAY**

SUBSTRUCTURE REPAIRS SUBSTRUCTURE REPAIR DETAILS

ANDROSCOGGIN RIVER BRIDGES

PIER 5 REPAIRS SHEET NUMBER: S-08





BEARING REPAIR NOTES:

I. BEARING REPAIR DETAILS SHOWN ONLY APPLY TO ONE LOCATION, GI AT ABUTMENT 2, AS SHOWN ON THE FRAMING PLAN.

2. JACKING AND TEMPORARY SUPPORT FOR BEARING REPAIR SHALL BE PERFORMED IN ACCORDANCE WITH SPECIAL PROVISION 524.301, "TEMPORARY STRUCTURAL SUPPORT".

3. ALL EXISTING DIMENSIONS AND INFORMATION SHOWN ON THE PLANS ARE BASED ON AS-BUILT AND STANDARD DETAIL DRAWINGS. THE CONTRACTOR SHALL FIELD VERIFY ALL RELEVANT DIMENSIONS PRIOR TO SUBMISSION OF SHOP DRAWINGS.

4. SEE "MISCELLANEOUS DETAILS" SHEET FOR MORE INFORMATION ON JACKING AND TEMPORARY

5. REMOVE RIVETS ATTACHING THE EXISTING ROCKER BEARING TOP SHOE PLATE TO BOTTOM FLANGE. EXISTING RIVETS SHALL BE DRIVEN OUT. EXISTING STEEL ROCKER BEARING SOLE PLATES SHALL BE REMOVED BY GRINDING OR MECHANICAL CUTTING METHODS. PACK RUST BETWEEN THE EXISTING SOLE PLATE AND INTERFACE OF THE EXISTING GIRDER SHALL BE REMOVED BY MECHANICAL METHODS

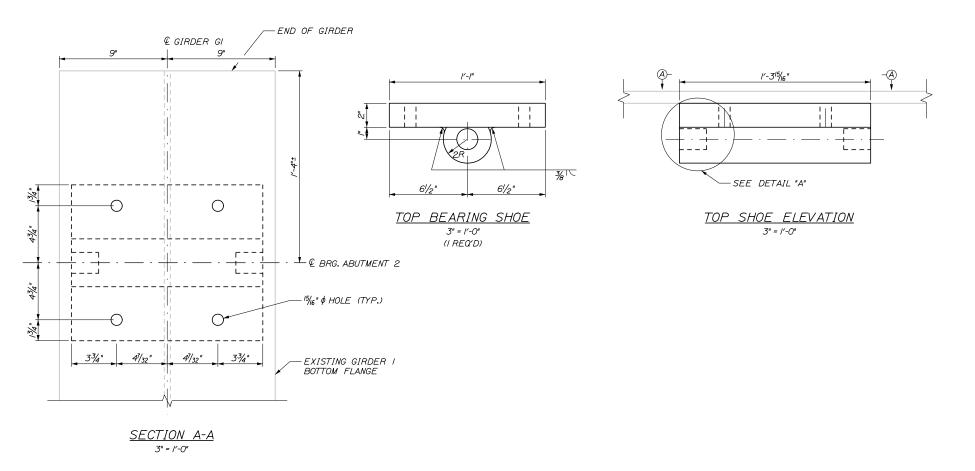
6. REMOVE EXISTING ROCKER BEARING TOP SHOE PLATE AND CAP SCREWS AS NOTED ON THE PLANS. SOLE PLATE AND CAP SCREWS SHALL BECOME THE PROPERTY OF THE CONTRACTOR. DISPOSAL SHALL BE INCIDENTAL TO ITEM 523.561. "REPAIR BEARING".

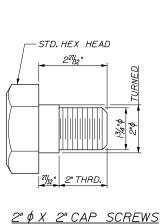
7. IF REAMING OF HOLES REQUIRED, BOLTS SHALL BE UPSIZED TO "# AND HOLES TO "//6" \$.

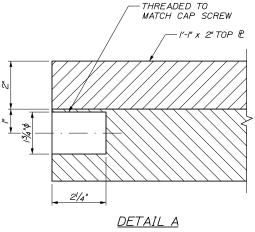
8. CONTRACTOR SHALL TAKE CARE TO AVOID DAMAGE TO PORTIONS OF EXISTING BEARING TO REMAIN.

9. FABRICATE AND INSTALL NEW BEARING TOP SHOE PLATE AND CAP SCREWS AS IDENTIFIED IN THE FRAMING PLAN AND DETAILED ON THIS SHEET.

IO. REFER TO "MISCELLANEOUS DETAILS" SHEET FOR INFORMATION PERTAINING TO CLEANING AND PAINTING BEARINGS.







6" = /'-0" (GREASE THREAD) (2 REQ'D)

CONTRACT:2018.07

6" = /'-0"

တ										
Details	Scal	e:			Designed by:					
_Bearing							HN	ITB		
٣	No.	Revision	Ву	Date						
023										
					CONSULTANT F	ROJE	CT MANAGER:	Craig Morin, P.E	Ξ.	
me						Ву	Date		Ву	Date
ilename					Designed	NMW	2\18	Checked	BRG	2\18
Ě					Drawn	PEB	2\18	In Charge of	RAL	2\18

HNTB CORPORATION 340 County Road, Suite 6-C Westbrook, ME 04092 TEL (207) 774-5155 FAX (207) 228-0909



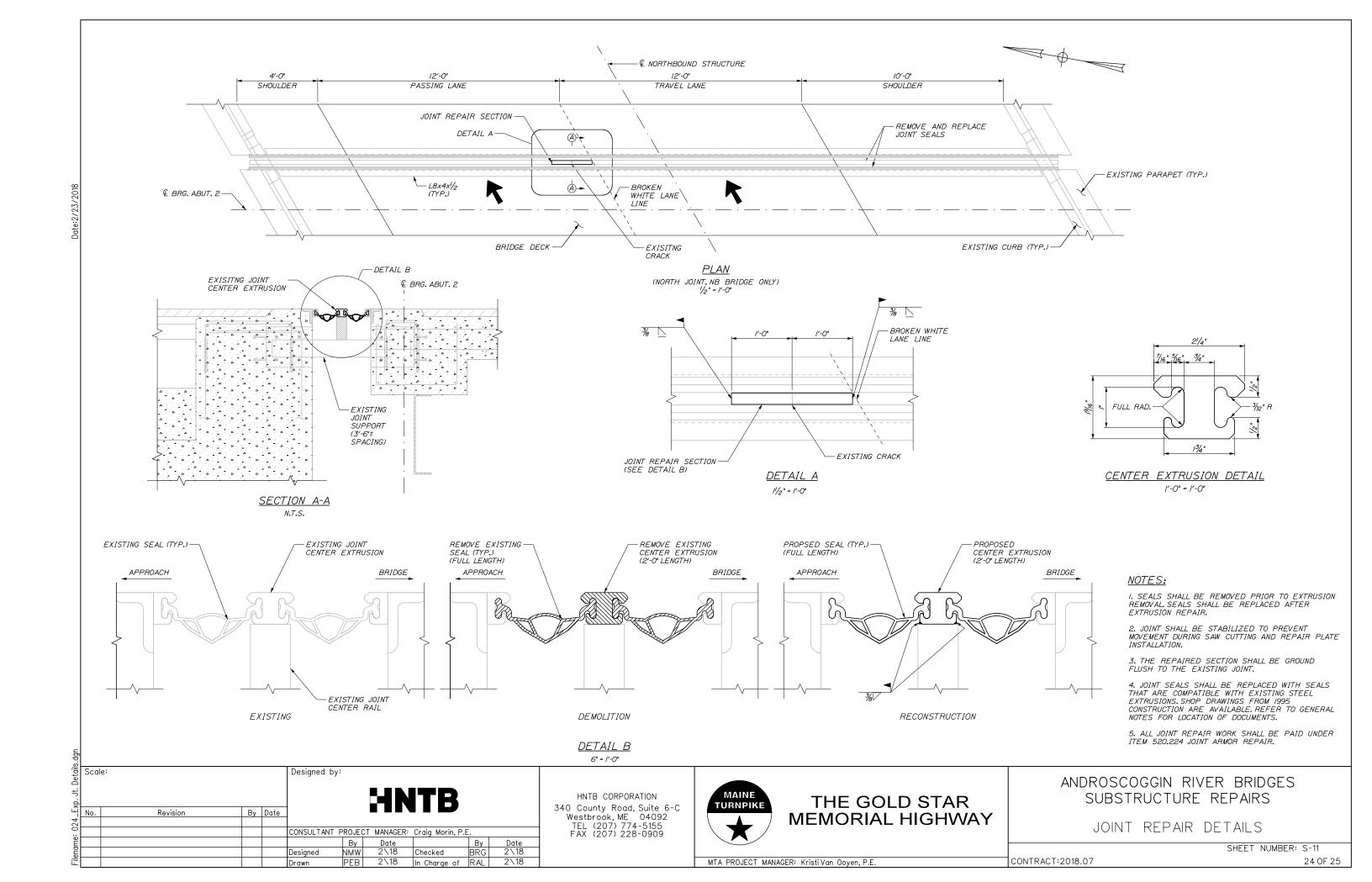
THE GOLD STAR **MEMORIAL HIGHWAY** ANDROSCOGGIN RIVER BRIDGES SUBSTRUCTURE REPAIRS

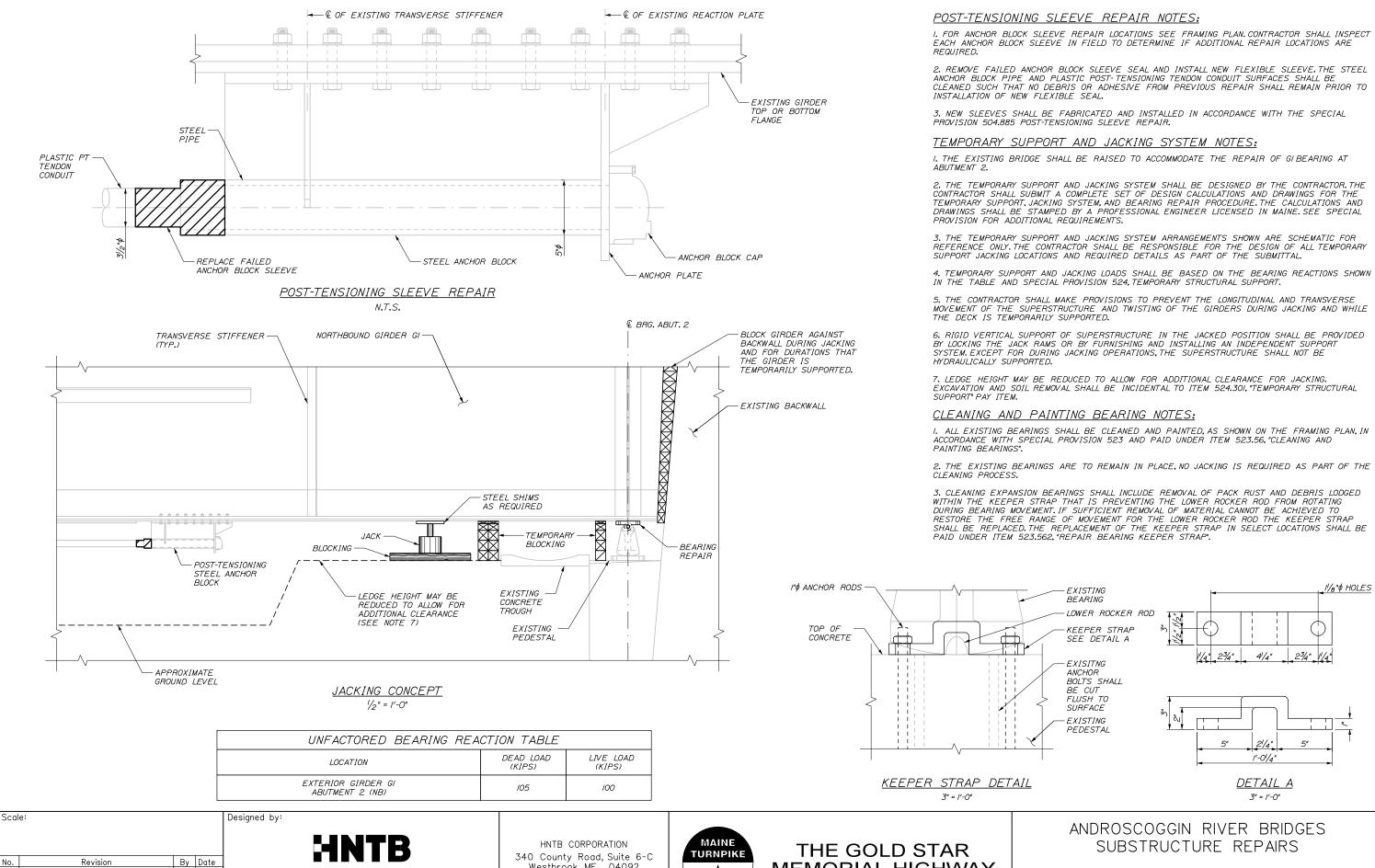
BEARING REPAIR DETAILS

SHEET NUMBER: S-10

MTA PROJECT MANAGER: Kristi Van Ooyen, P.E.

23 OF 25





Westbrook, ME 04092

TEL (207) 774-5155 FAX (207) 228-0909

ONSULTANT PROJECT MANAGER: Craig Morin, P.E

PFR

2\18

In Charge of RAI

Designed

MTA PROJECT MANAGER: Kristi Van Ooyen, P.E.

MEMORIAL HIGHWAY

MISCELLANEOUS DETAILS

SHEET NUMBER: S-12